# **800AJ HC3**

# ARTICULATING HI-CAPACITY BOOM LIFT



#### **Performance**

Platform Height 24.5 m 80 ft 4.4 in. Horizontal Outreach 52 ft 3.8 in. 15.9 m Up and Over Height 25 ft 11.5 in. 7.9 m 360 Degrees Continuous Swing Platform, Side Entry 36 x 96 in. 0.91 x 2.44 m Platform Capacity-Restricted 750/1000 lb 340/454 kg Platform Capacity-Unrestricted 300 kg 660 lb Platform Rotator 180 Degrees Hydraulic Jib Length 1.83 m Jib Range of Articulation 130 Degrees (+70, -60) Weight\* 37,530 lb 17,023 kg Max. Ground Bearing Pressure 76 psi 5.3 kg/cm2 Drive Speed 2WD or 4WD 4.8 km/h 3.0 mph Gradeability 4WD Tilt Cut Out 5 Degrees Turning Radius (Inside) 10 ft 2.9 in. 3.12 m Turning Radius (Outside) 21 ft 6.2 in. 6.56 m

# **Standard Specifications**

#### **Power Source**

Dual Fuel Engine		1111
Ford MSG 425-DP	84 hp	62 kW
Diesel Engine		
Deutz TD2.9L4 Tier 4 Final	67 hp	50 kW
Fuel Tank Capacity	39 gal.	147.6 L
Hydraulic System		

 Capacity 40 gal. 151.4 L · Auxiliary Power 12V DC

#### Tires

- Standard 18x625 Foam Filled Tires
- Optional 18x625 Non-Marking Foam Filled Tires 18-22.5 Sand/Turf Foam Filled Tires

# **Standard Features**

- · Oscillating Axle
- · Articulating Jib
- Oscillating Axle
- 180 Degree Hydraulic Platform Rotator
- 110V-AC Receptacle in the Platform
- 5 Degree Tilt Alarm/Indicator Light
- Swing-Out Engine Tray
- 12V-DC Auxiliary Power
- Hourmeter
- Control ADE® System
- · Proportional Controls
- · Gull-Wing Hoods

- Hydrostatic Drive
- Platform Console Machine
- · Status Light Panel
- Lifting/Tie Down Lugs
- Engine Distress Warning
- · Rim Protector Lug Tread Tires
- Engine Distress Shutdown Selectable via Analyzer
- All Motion Alarm
- Load Sensing System
- SkyGuard SkyLine™



# **Accessories & Options**

- Platforms: 36 x 96 in (0.91 x 2.44 m), 30 x 48 in (.76 x 1.22 m)
- Operator Tool Tray
- Fall Arrest Platform, Rear Entry: 30 x 72 in. (0.76 x 1.83 m)
- Inward Self-Closing Swinging Gate
- Soft Touch System: 6 ft/8 ft
- SkySense<sup>™</sup>
- 43.5 lb (19.7 kg) Propane Tank

- Cold Weather Start Kit (GM)1
- Cold Weather Start Kit (Deutz)1
- Hostile Environment Kit<sup>2</sup>
- · Flashing Amber Beacon
- Arctic Package<sup>3</sup>
- SkyWelder®
- SkyPower® Package 7500 Watt Generator, power cable to platform, 1/2 in. Air Line to Platform
- \* Provides indicator lights at platform control console for system distress, 5 degree tilt light, and foot switch status.
- 1. Includes glow plugs (Diesel), battery heater, oil tank heater.
- 2. Includes console cover, boom wipers and cylinder bellows.
- 3. Includes arctic hydraulic hoses (drive and steer only) and main boom cable, arctic hydraulic oil, extreme cold engine oil, fuel conditioner, engine block heater, battery blanket, glow plugs, hydraulic tank heater, and oversized footswitch.

Note: Some options may increase lead time, and some option combinations may not be available.

Additional accessories and options available via JLG Aftermarket.

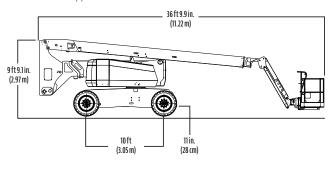
# **800AJ HC3**

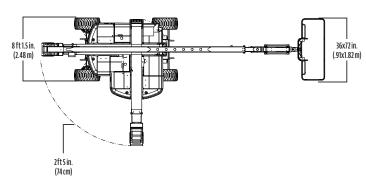
# ARTICULATING HI-CAPACITY BOOM LIFT



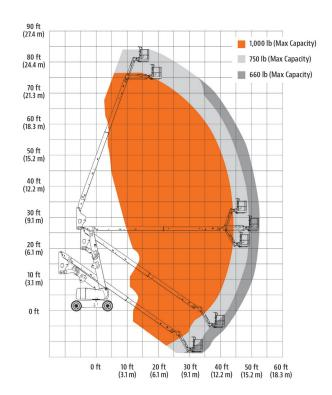
#### **Dimensions**

All dimensions are approximate.





### **Reach Diagram**



# The JLG "1 & 5" Warranty

We provide coverage for one (1) full year, and cover all specified major structural components for five (5) years. Due to continuous product improvements, we reserve the right to make specification and/or equipment changes without prior notification. This machine meets or exceeds applicable ANSI and CSA requirements based on machine configuration as originally manufactured for intended applications. Please reference the serial number plate on the machine for additional information.



#### JLG Industries, Inc.

1 JLG Drive McConnellsburg, PA 17233-9533 Telephone 717-485-5161 Toll-free in US 877-JLG-LIFT Fax 717-485-6417

www.jlg.com

**An Oshkosh Corporation Company**